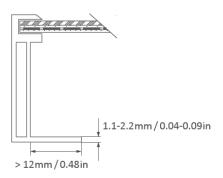
## Application Note - Installing Frame-Mounted Power Optimizers

Frame-mounted power optimizers are mounted directly on the module frame in rail-less racking systems. Mounting the power optimizers in advance saves installation time.

You can mount the power optimizer at any point of the frame. The supported module frame cross-section is 1.1-2.2 mm/ 0.04-0.09 in.



- ightarrow To install a frame-mounted power optimizer on a PV module:
- 1. Insert the bracket back plate underneath the module frame.

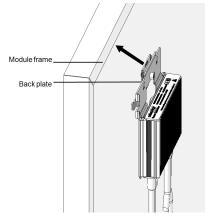


Figure 1: Mounting the power optimizer on the module frame

2. Fasten the screw, applying torque: of 15 N\*M / 11 ft\*lb.

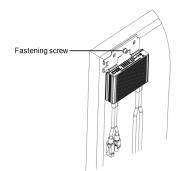


Figure 2: Fastening the power optimizer to the PV module